

# **CTNNB1** monoclonal antibody

Catalog: MB62942

Host:

Mouse

Reactivity: Human, Monkey, Mouse, Rat

### **BackGround:**

The protein encoded by this gene is part of a complex of proteins that constitute adherens junctions (AJs). AJs are necessary for the creation and maintenance of epithelial cell layers by regulating cell growth and adhesion between cells. The encoded protein also anchors the actin cytoskeleton and may be responsible for transmitting the contact inhibition signal that causes cells to stop dividing once the epithelial sheet is complete. Finally, this protein binds to the product of the APC gene, which is mutated in adenomatous polyposis of the colon. Mutations in this gene are a cause of colorectal cancer (CRC), pilomatrixoma (PTR), medulloblastoma (MDB), and ovarian cancer. Three transcript variants encoding the same protein have been found for this gene. [provided by RefSeq, Oct 2009]

**Product:** 

PBS (PH 7.3) containing 1% BSA, 50% glycerol and 0.02% sodium azide.

**Molecular Weight:** 

85.3 kDa(Predicted)

**Swiss-Prot:** 

P35222

**Purification&Purity:** 

Purified from mouse ascites fluids or tissue culture supernatant by affinity chromatography (protein A/G)

#### **Applications:**

WB 1:500~2000, IHC 1:150, FLOW 1:100

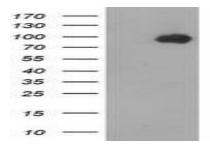
**Storage&Stability:** 

PBS (PH 7.3) containing 1% BSA, 50% glycerol and 0.02% sodium azide.

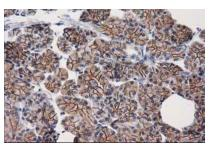
#### **Specificity:**

catenin beta 1

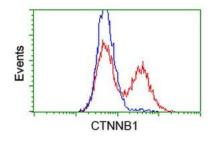
**DATA:** 



Western blot analysis of extracts (35ug) from 9 different cell lines by using anti-CTNNB1 monoclonal antibody (HepG2: human; HeLa: human; SVT2: mouse; A549: human; COS7: monkey; Jurkat: human; MDCK: canine; PC12: rat; MCF7: human).



Immunohistochemical staining of paraffin-embedded Human pancreas tissue within the normal limits using anti-CTNNB1 mouse monoclonal antibody. (Heat-induced epitope retrieval by 10mM citric buffer, pH6.0, 100??C for 10min, TA502337)



Note:

For research use only, not for use in diagnostic procedure.

#### Bioworld Technology, Inc.

 Add:
 1660 South Highway 100, Suite 500 St. Louis Park, MN 55416,USA.

 Email:
 info@bioworlde.com

 Tel:
 6123263284

 Fax:
 6122933841

## Bioworld technology, co. Ltd.

 
 Add:
 No 9, weidi road Qixia District Nanjing, 210046, P. R. China.

 Email:
 info@biogot.com

 Tel:
 0086-025-68037686

 Fax:
 0086-025-68035151