

PRODUCT DATA SHEET

Bioworld Technology,Inc.

Rad51B (G226) polyclonal antibody

Catalog: BS2542 Host: Rabbit Reactivity: Human, Mouse

BackGround:

The DNA repair proteins Rad50, Rad51A-D, Rad52 and Rad54 A and B are key components of the double-strand break repair pathway (DSBR). The process of homologous recombination is a major DNA repair pathway that operates on DNA double-strand breaks to promote error-free repair. Human Rad51 protein assembles on a DNA molecule through cooperative binding and forms a long filament for homologous recombination. In addition to Rad51 protein, five paralogs have been identified in vertebrates, Rad51B, Rad51C, Rad51D, Xrcc2 and Xrcc3. Rad51B is a widely expressed protein that is involved in the repair of double-stranded DNA breaks that can arise during DNA replication. It can form a dimer with Rad51C and this complex shows single-stranded DNAdependent ATPase activity.

Product:

Rabbit IgG, 1mg/ml in PBS with 0.02% sodium azide, 50% glycerol, pH7.2

Molecular Weight:

~ 45 kDa

Swiss-Prot:

O15315

Purification&Purity:

The antibody was affinity-purified from rabbit antiserum by affinity-chromatography using epitope-specific immunogen and the purity is > 95% (by SDS-PAGE).

Applications:

WB: 1:500~1:1000 IHC: 1:50~1:200

Storage&Stability:

Store at 4° C short term. Aliquot and store at -20° C long term. Avoid freeze-thaw cycles.

Specificity:

Rad51B (G226) polyclonal antibody detects endogenous levels of Rad51B protein.

Bioworld Technology, Inc.

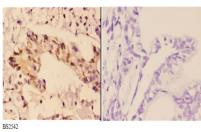
Add: 1660 South Highway 100, Suite 500 St. Louis Park,

MN 55416,USA.

Email: info@bioworlde.com

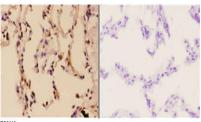
Tel: 6123263284 Fax: 6122933841

DATA:



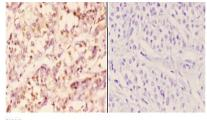
BS2542 Lot CA36131

Immunohistochemistry (IHC) analyzes of Rad51B (G226) pAb in paraffin-embedded human colon carcinoma tissue at 1:50,showing cytoplasmic and nuclear staining. Negative control (the right) Using PBS instead of primary antibody, secondary antibody is Goat Anti-Rabbit IgG-biotin followed by avidin-peroxidase.



BS2542

Immunohistochemistry (IHC) analyzes of Rad51B (G226) pAb in paraffin-embedded human lung carcinoma tissue at 1:50,showing cytoplasmic and nuclear staining. Negative control (the right) Using PBS instead of primary antibody, secondary antibody is Goat Anti-Rabbit IgG-biotin followed by avidin-peroxidase.



BS2542 Lot CA36131

Immunohistochemistry (IHC) analyzes of Rad51B (G226) pAb in paraffin-embedded human liver carcinoma tissue at 1:50,showing cytoplasmic and nuclear staining. Negative control (the right) Using PBS instead

Bioworld technology, co. Ltd.

Add: No 9, weidi road Qixia District Nanjing, 210046,

P. R. China.

Email: <u>info@biogot.com</u>
Tel: 0086-025-68037686
Fax: 0086-025-68035151



PRODUCT DATA SHEET

Bioworld Technology,Inc.

of primary antibody, secondary antibody is Goat Anti-Rabbit IgG-biotin followed by avidin-peroxidase.

Note:

For research use only, not for use in diagnostic procedure.

Bioworld Technology, Inc.

Add: 1660 South Highway 100, Suite 500 St. Louis Park,

MN 55416,USA.

Email: info@bioworlde.com

Tel: 6123263284 Fax: 6122933841 Bioworld technology, co. Ltd.

Add: No 9, weidi road Qixia District Nanjing, 210046,

P. R. China.

Email: <u>info@biogot.com</u>
Tel: 0086-025-68037686
Fax: 0086-025-68035151